

# CLICK ME TO TAKE A VIDEO TOUR

1

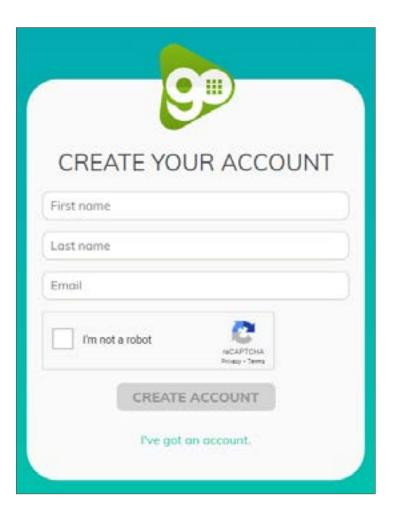
WWW.GO-READ.CO.UK


# **WELCOME TO GOREAD!**

Dear Parent/Carer, your child's school has chosen GoRead for their digital reading records. You'll be able to log your child's reading from any internet enabled device. Here's what you need to do.

#### **CREATE YOUR ACCOUNT**

**Visit go-read.co.uk** (REMEMBER TO BOOKMARK THE PAGE) and tap '**Join**'. Create a parent account by following the instructions. Don't forget to check your junk/spam folders for the invite email.









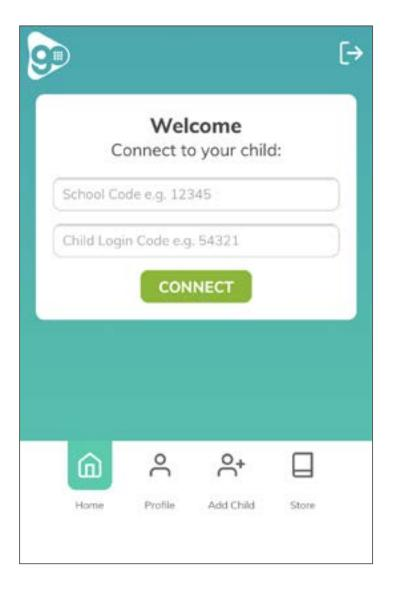
2

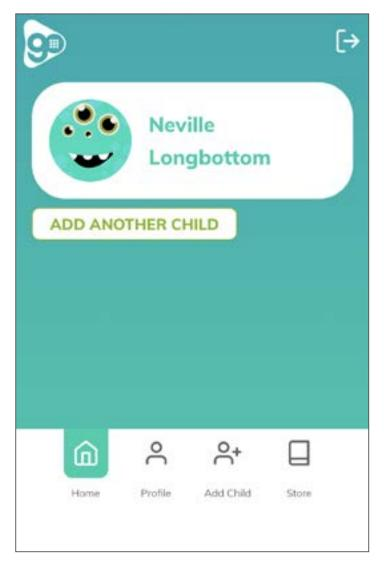
WWW.GO-READ.CO.UK

# **CONNECT TO YOUR CHILD**

When prompted, use the details from your school to connect to your child's account: (You will receive a letter with this information on)

School code: XXXXX PIN code: XXXXX









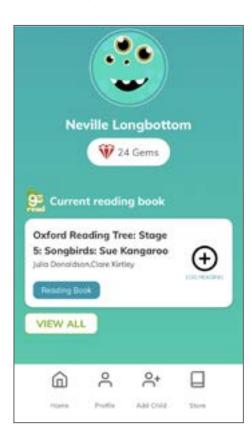
3

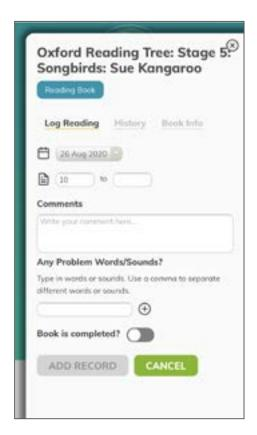
WWW.GO-READ.CO.UK

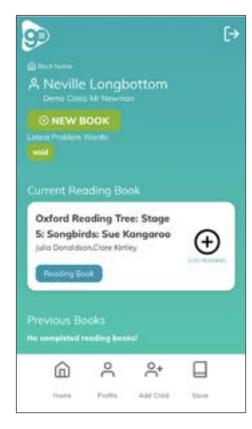
## **LOG READING & ADD BOOKS**

**Tap your child's name** to see their current book and tap '**log reading**' to log pages read/add any comments & tricky words.

To add any books from home, tap 'view all' and then 'add book' and follow the instructions.







### TAKE A VIDEO TOUR

You can also watch a short video of this guide: https://vimeo.com/452529818/70940a46b9



THANK YOU FOR USING GOREAD!